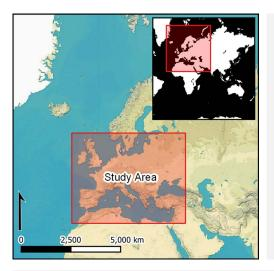
# **Research Article**



# Redefining the timing and circumstances of the chicken's introduction to Europe and north-west Africa

Julia Best<sup>1,2</sup>, Sean Doherty<sup>3</sup>, Ian Armit<sup>4</sup>, Zlatozar Boev<sup>5</sup>, Lindsey Büster<sup>4</sup>, Barry Cunliffe<sup>6</sup>, Alison Foster<sup>7</sup>, Ben Frimet<sup>8</sup>, Sheila Hamilton-Dyer<sup>1</sup>, Tom Higham<sup>6</sup>, Ophélie Lebrasseur<sup>6,9</sup>, Holly Miller<sup>10</sup>, Joris Peters<sup>11</sup>, Michaël Seigle<sup>12</sup>, Caroline Skelton<sup>3</sup>, Rob Symmons<sup>13</sup>, Richard Thomas<sup>14</sup>, Angela Trentacoste<sup>6</sup>, Mark Maltby<sup>1</sup>, Greger Larson<sup>6</sup>, Naomi Sykes<sup>3,\*</sup>

- <sup>1</sup> Department of Archaeology and Anthropology, Bournemouth University, UK
- <sup>2</sup> School of History, Archaeology and Religion, Cardiff University, UK
- <sup>3</sup> Department of Archaeology, University of Exeter, UK
- <sup>4</sup> Department of Archaeology, University of York, UK
- <sup>5</sup> National Museum of Natural History, Bulgarian Academy of Sciences, Sofia, Bulgaria
- <sup>6</sup> School of Archaeology, University of Oxford, UK
- <sup>7</sup> Independent researcher, Malvern, UK
- <sup>8</sup> Independent researcher, Avoch, UK
- <sup>9</sup> Department of Archaeology, Classics and Egyptology, University of Liverpool, UK
- <sup>10</sup> Department of Classics and Archaeology, University of Nottingham, UK
- <sup>11</sup> Department of Veterinary Sciences, LMU Munich, and State Collection of Palaeoanatomy, Munich, Germany
- <sup>12</sup> Histoire et Archéologie des Mondes Anciens Department, Université de Lyon, France
- <sup>13</sup> Fishbourne Roman Palace, West Sussex, UK
- <sup>14</sup> School of Archaeology and Ancient History, University of Leicester, UK
- \* Author for correspondence IN.Sykes@exeter.ac.uk



Little is known about the early history of the chicken (*Gallus gallus domesticus*), including the timing and circumstances of its introduction into new cultural environments. To evaluate its spatio-temporal spread across Eurasia and north-west Africa, the authors radiocarbon dated 23 chicken bones from presumed early contexts. Three-quarters returned dates later than those suggested by stratigraphy, indicating the importance of direct dating. The results indicate that chickens did not arrive in Europe until the first millennium BC. Moreover, a consistent time-lag between the introduction of chickens and their consumption by humans suggests that these animals were initially regarded as exotica and only several centuries later recognised as a source of 'food'.

Keywords: Europe, north-west Africa, chickens, AMS dating, dispersal, domestication

Received: 6 March 2021; Revised: 9 May 2021; Accepted: 24 May 2021

© The Author(s), 2022. Published by Cambridge University Press on behalf of Antiquity Publications Ltd. This is an Open Access article, distributed under the terms of the Creative Commons Attribution licence (http://creativecommons.org/licenses/by/4.0/), which permits unrestricted re-use, distribution, and reproduction in any medium, provided the original work is properly cited.

#### Julia Best et al.

## Introduction

The chicken (*Gallus gallus domesticus*) is the most widely distributed domestic animal on the planet (Nicol 2015). Transported around the world by people, the species is now established across a broad range of ecosystems and societies, providing humans with increasing quantities of both meat and eggs (Bennett *et al.* 2018). Given their modern ubiquity in the human food chain, it is easy to assume that chickens were domesticated primarily as a food source (e.g. Marino 2017). There is, however, little evidence to support this hypothesis, and despite its global economic and cultural significance, the early history of the chicken is poorly understood.

Literature about the early history of chickens is largely speculative. For instance, West and Zhou (1988) summarised—but did not challenge—claims regarding chicken domestication and diffusion. From their survey of the literature, they proposed that chickens were domesticated in Southeast Asia c. 6000 BC, before quickly becoming established in China and spreading rapidly into western Eurasia. West and Zhou (1988) also suggested that chickens arrived in Eastern Europe by the Neolithic, before spreading throughout the Mediterranean during the Bronze Age and reaching temperate Europe in the Iron Age. Other studies (e.g. those cited by Ledogar et al. 2019) have proposed that chickens were not only established in Eastern Europe by the Neolithic, but that the species may even have been native to the region (Boev 1995). West and Zhou's (1988) work continues to be cited frequently, although several recent studies have questioned the validity of the evidence it presents (e.g. Eda et al. 2016; Peters et al. 2016; Huang et al. 2018; Peters et al. in press). Based on comprehensive zooarchaeological re-analyses and ecological modelling, these publications argue that chickens could not have been domesticated in the seventh millennium BC, and that the third millennium BC is more probable. Although these refined dates have important implications for diffusion models (Pitt et al. 2016), many publications (e.g. Bennett et al. 2018; Sykes 2018) continue to cite some of West and Zhou's (1988) conclusions without questioning the underpinning archaeological data.

There are numerous reasons why these archaeological data should be questioned. Issues of taphonomy and recovery bias can lead to an under-representation of archaeological chicken bones, making it difficult to reconstruct ancient distributions (Serjeantson 2009; Dirrigl *et al.* 2020). This is compounded by problems of identification. For example, re-analyses by Eda *et al.* (2016) and Peters *et al.* (2016) reveal that several bones originally identified as early chicken remains are actually from pheasants (*Phasianus* sp.). The most significant factor obfuscating the bio-cultural history of the chicken, however, is imprecise dating. Chicken bones are prone to stratigraphic movement via bioturbation or through building and agricultural activities. Flink *et al.* (2014) directly dated a chicken bone from an Iron Age context (280–15 BC) at Altenburg, Germany, and found it to be a recent intrusion (150±30 BP, cal AD 1667–1903, at 95.4% confidence). Similarly, Ledogar *et al.* (2018) demonstrate that supposed Neolithic specimens from a Ukrainian cave were also intrusive. Such examples of direct dating are rare, yet they frequently highlight the fallibility of dating chicken remains using only stratigraphic contexts.

To test whether other early chicken bones are also intrusive, we directly radiocarbon-dated many of the earliest claimed specimens from Europe and north-west Africa. The results allow

<sup>©</sup> The Author(s), 2022. Published by Cambridge University Press on behalf of Antiquity Publications Ltd.

us to re-evaluate the arrival and spread of chickens across these regions and to discuss the shifting relationships between humans and chickens through time.

## Materials and methods

Twenty-three chicken bones were selected from 16 archaeological sites for direct radiocarbon dating (Figure 1; Table 1; for further details and references, see Table S1 in the online supplementary material (OSM)). The samples from Bulgaria were suggested to date to the Neo-lithic/Bronze Age, and those from Turkey and Greece were supposedly of Bronze Age date. For France, purportedly Bronze Age/Early Iron Age specimens were selected. We also targeted samples from Iron Age sites in Italy, Morocco and England, where claims have been made for the early presence of chickens. Lastly, we examined chicken bones from Iron Age sites in Scotland, although here the Iron Age extends much later, to AD 800.

Radiocarbon dating was undertaken by three separate laboratories (Oxford Radiocarbon Accelerator Unit: n = 20; Kiel AMS: n = 2; and Beta Analytic: n = 1). Carbon ( $\delta^{13}$ C) and nitrogen ( $\delta^{15}$ N) isotope data derived from the dating process were incorporated into our wider project dataset. Prior to destruction, specimens were measured and examined for evidence of sex, age and butchery. Detailed analytical methods are provided in the OSM. These approaches help to ascertain a specimen's archaeological status. Bennett *et al.* (2018) demonstrate that ancient and modern chickens can be differentiated morphologically, as modern

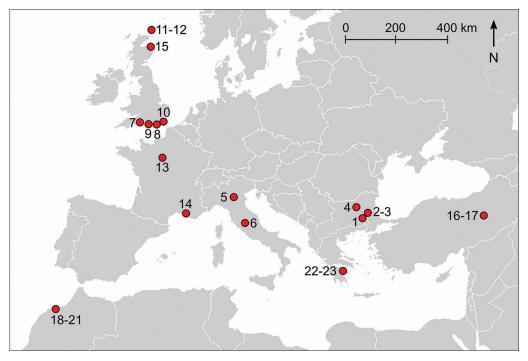


Figure 1. Map of sample locations by sample numbers CKN1–23 (see Table 1, Table S1 and OSM) (figure by S. Doherty).

Julia Best et al.

Sample no.	Archaeological site	Country
CKN1	Yabalkovo	Bulgaria
CKN2	Galabovo	Bulgaria
CKN3	Galabovo	Bulgaria
CKN4	Hotnitsa	Bulgaria
CKN5	Forcello (Bagnolo San Vito)	Italy
CKN6	Orvieto	Italy
CKN7	WA50157: A303 Stonehenge	England
CKN8	Weston Down	England
CKN9	Houghton Down	England
CKN10	Winklebury	England
CKN11	Howe, Orkney	Scotland
CKN12	Howe, Orkney	Scotland
CKN13	Boulancourt, le Châtelet	France
CKN14	Marseille	France
CKN15	Covesea Cave 2	Scotland
CKN16	Korucutepe/Elazig	Turkey
CKN17	Korucutepe/Elazig	Turkey
CKN18	Mogador	Morocco
CKN19	Mogador	Morocco
CKN20	Mogador	Morocco
CKN21	Mogador	Morocco
CKN22	Tiryns	Greece
CKN23	Tiryns	Greece

Table 1. Site and location data for dated samples (see Figure 1; for sample references, see the OSM).

chickens grow much faster, and their bones are larger in every dimension compared with ancient specimens. These differences are due to advances in poultry feeding and selective breeding that have resulted in significant genetic changes (Flink *et al.* 2014; Loog *et al.* 2017). Dietary differences can also be observed isotopically: modern chicken diets contain higher quantities of  $C_4$  plants—notably maize—and far lower levels of protein relative to their ancient counterparts (Bennett *et al.* 2018). Contextual information, along with data on whether specimens were recovered as isolated bones or complete skeletons, can indicate the risk of intrusion, while also revealing human attitudes towards chickens.

## Results

Of the 23 dated chicken bones, only five were consistent with their reported stratigraphic phasing. The radiocarbon dates associated with the remaining 18 were more recent than their reported dates (Table 2; Figure 2).

Radiocarbon dates for the chicken bones derived from Neolithic/Bronze Age Hotnitsa (Bulgaria: CKN4), Bronze Age Tiryns (Greece: CKN22) and two specimens from Iron Age/Roman Mogador (Morocco: CKN18 and CKN19) were modern (post-1950s). These recent dates also explain the morphological and isotopic results from the same

Sample no.	Archaeological site	Lab code	Proposed date	Radiocarbon age (BP)	Calibrated date at 95.4%	Calibrated date at next highest % probability	$\delta^{13}C$	$\delta^{15}N$	C: N
CKN1	Yabalkovo, Bulgaria	OxA34654	4500 BC	957±24	1029–1158 cal AD	76.4%: 1060–1158 cal AD	-17.2	7.6	3.2
CKN2	Galabovo, Bulgaria	OxA34655	3550 BC	1525±25	436–605 cal AD	82.2%: 530-605 cal AD	-18.9	11.0	3.2
CKN3	Galabovo, Bulgaria	OxA34656	3550 BC	1789±25	215–338 cal AD	59.3%: 277–338 cal AD	-17.1	4.7	3.2
CKN4	Hotnitsa, Bulgaria	OxA34657	5500 BC	1.22391±0.00312	1959–1985 cal AD	49.9%: 1959–1962 cal AD	-12.1	4.7	3.
CKN5	Forcello, Italy	OxA34658	530–520 BC	2495±26	775–540 cal BC		-20.0	10.4	3.
CKN6	Orvieto, Italy	OxA34659	500–400 BC	2499±26	775–541 cal BC		-20.1	7.1	3.
CKN7	WA50157: A303 Stonehenge, England	OxA34660	800–100 BC	2303±27	407-232 cal BC	77.6%: 407–356 cal BC	-20.1	8.2	3.
CKN8	Weston Down, England	OxA34661	400–100 BC	2240±25	387–204 cal BC	70.0%: 315–204 cal BC	-20.3	9.3	3.
CKN9	Houghton Down, England	OxA34662	470-360 BC	2242±26	388–204 cal BC	69.0%: 315-204 cal BC	-20.4	8.1	3.
CKN10	Winklebury, England	OxA34663	800–100 BC	188±23	1656–1920+ cal AD	57.2%: 1727–1810 cal AD	-20.3	7.5	3.
CKN11	Howe, Orkney, Scotland	OxA34664	AD 0-400	601±24	1302–1405 cal AD	73.6%: 1302–1368 cal AD	-21.7	11.7	3.
CKN12	Howe, Orkney, Scotland	OxA34665	AD 400-800	82±23	1694–1917+ cal AD	68.5%: 1811–1917 cal AD	-21.8	8.3	3.
CKN13	Boulancourt, le Châtelet, France	OxA34666	920-800 BC	982±24	996–1157 cal AD	58.9%: 1076–1157 cal AD	-20.4	7.7	3.
CKN14	Marseille, France	OxA34667	580–560 BC	1938±25	16–203 cal AD	92.3%: 16-170 cal AD	-20.5	11.9	3.
CKN15	Covesea Cave 2, Scotland	Beta-460769	800 BC–AD 800	170±30	1660–1908+ cal AD	46.4%: 1721–1816 cal AD	-20.2	10.5	3.
CKN16	Korucutepe/Elazig, Turkey	OxA-X-2504-43	1400–1200 BC	754±27	1225–1286 cal AD		-15.1	6.1	3.
CKN17	Korucutepe/Elazig, Turkey	OxA-27436	1800–1600 BC	738±24	1229–1298 cal AD	89.6%: 1255–1298 cal AD	-18.0	5.9	3.
CKN18	Mogador, Morocco	OxA-27435	650 BC	1.28372±0.00326	1959–1980 cal AD	78.7%: 1979–1980 cal AD	-17.9	9.1	3.
CKN19	Mogador, Morocco	OxA-27588	AD 0-300	1.12172±0.00631	1957–1997 cal AD	89.8%: 1992-1997 cal AD	-18.1	7.8	3.
CKN20	Mogador, Morocco	OxA36658	700–400 BC	1077±27	893–1024 cal AD	67.9%: 943-1024 cal AD	-19.2	10.9	3.
CKN21	Mogador, Morocco	OxA36659	700–400 BC	937±26	1031–1167 cal AD		-19.5	12	3.
CKN22	Tiryns, Greece	KIA42955	1250–1100 BC	Unknown	Post-1954 cal AD		-13.8		
CKN23	Tiryns, Greece	KIA42956	1250–1100 BC	1675±28	256–433 cal AD	83.9%: 328-433 cal AD	-17.9		

Table 2. Sample details and results for the new series of AMS dates.

Julia Best et al.

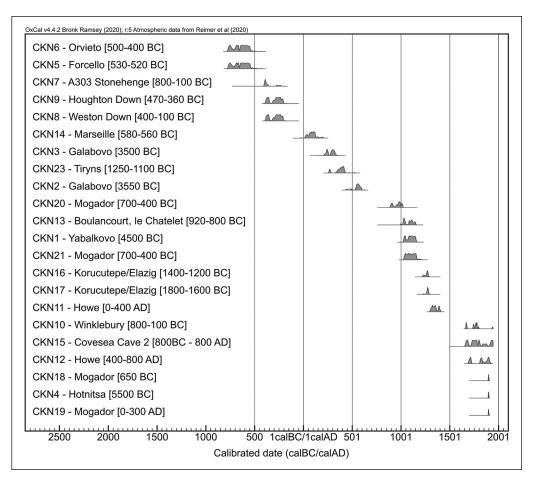


Figure 2. Calibrated radiocarbon results for each specimen, with stratigraphically proposed dates in brackets (for further information, see Tables 1 & 2, Table S1 and OSM). CKN22 (thought to date to 1250–1100 BC) was determined to be 'post-1954' and is not included (dates calibrated in OxCal v.4.4.2 using the IntCal20 atmospheric curve, except CKN4, CKN18 and CKN19, where the Bomb13NH1 curve was used; Bronk Ramsey 2009; Reimer et al. 2020) (figure by J. Best and S. Doherty).

bones, which more closely resemble those of modern broilers (commercially raised meat birds) than ancient chickens (Figures 3 & 4).

Differences between ancient and modern poultry production are exemplified by the chickens from Mogador. The two modern individuals (CKN18 and CKN19) had more positive  $\delta^{13}$ C values and more negative  $\delta^{15}$ N values compared with the two medieval-dated specimens (CKN20 and CKN21), whose isotope values plot within the distribution of other ancient chicken remains (Figure 4).

Other intrusive chicken bones include specimen CKN23 from Tiryns (Greece), which is approximately 1300 years younger than its Bronze Age context. The two specimens from Galabovo (Bulgaria) are over 3500 years younger than originally claimed (CKN3: cal AD 215–338 and CKN2: cal AD 436–605), and specimen CKN1 from Yabalkovo (Bulgaria) is around 5000 years younger, dating to the eleventh to twelfth centuries AD.

Redefining the timing and circumstances of the chicken's introduction to Europe and north-west Africa



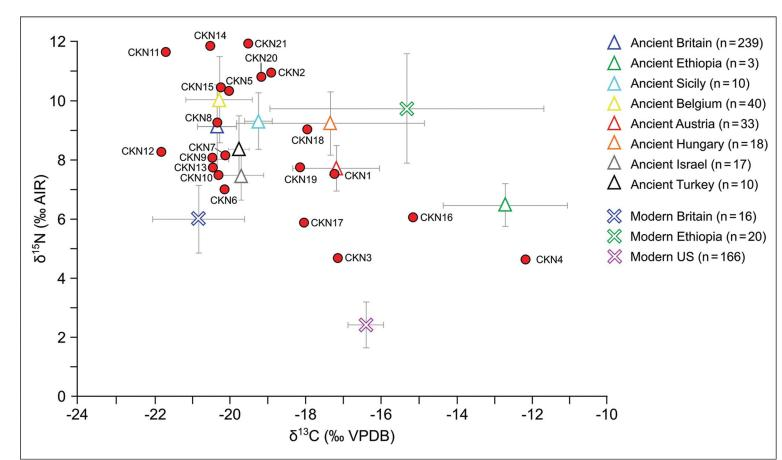
Figure 3. Comparison of chicken tarsometatarsi from: A) Mogador (Becker 2013); B) modern broiler; C) Iron Age Weston Down (photograph by J. Best), showing healthy bone on the left and fractured bone on the right (CKN8) (graphic by S. Doherty).

Both proposed Late Bronze Age specimens from Korucutepe in Turkey (CKN16 and CKN17) date to the thirteenth century AD, and CKN13 from Boulancourt, le Châtelet (France) is also medieval, rather than Bronze Age. Specimen CKN14 from Marseille (France), which was thought to be from a secure Iron Age context, is re-dated to the Roman period. At Covesea Cave 2 (Scotland), specimen CKN15 dates to the seventeenth to twentieth centuries AD, rather than Iron Age (800 BC–AD 800). Finally, the two chicken bones selected from Howe, Orkney, date to the fourteenth to fifteenth centuries AD (CKN11) and the seventeenth to twentieth centuries AD (CKN12), rather than their AD 200–800 context.

Articulated skeletons are generally acknowledged to be reliable indicators of a secure archaeological context (Baker & Worley 2019: 18). Despite this, the purportedly Iron Age chicken skeleton from Winklebury (CKN10, England) returned a post-medieval/modern date. The skeletons from Weston Down (CKN8) and Houghton Down (CKN9) are, however, consistent with their fourth/third century BC contexts. The isolated chicken bone from the Stonehenge Road Improvement (CKN7) appears to be slightly earlier than the Weston Down and Houghton Down examples, extending into the late fifth century BC.



 $\infty$ 



Julia Best et al.

Figure 4: Isotope values for the dated specimens (see Table 2) against broader isotope dataset for ancient and modern chickens (figure by H. Miller and S. Doherty).

The earliest radiocarbon dates returned in this programme of dating are from two Italian sites, Forcello (CKN5) and Orvieto (CKN6), both of which are consistent with their respective sixth and fifth century BC contexts. Their broadest radiocarbon date ranges extend into the mid-eighth century BC, but this probably reflects the Hallstatt plateau—a flat area of the calibration curve that reduces the precision of determinations during this period. The specimen from Forcello (CKN5), again, derives from an articulated skeleton.

## Discussion and conclusion

Our programme of radiocarbon dating redefines the established chronology for the arrival and dispersal of chickens across Europe and north-west Africa. Specifically, we found no evidence for chickens in Europe before the first millennium BC, nor do our results support claims of an autochthonous Holocene population of junglefowl in Eastern Europe. Instead, our results suggest that all claims for the presence of pre-Iron Age European chickens should be rejected unless supported by direct radiocarbon dating of the bones themselves.

## A revised spatio-temporal pattern of the spread of chickens

Our results undermine claims of a seventh-century BC presence of chickens in north-west Africa (Mogador, Morocco) but specimens from this site did date to the ninth to twelfth centuries AD. This is consistent with current models suggesting that, following their ninth to sixth-century BC introduction in the Horn of Africa (Woldekiros & D'Andrea 2016: 334), chickens spread across the continent slowly. Mwacharo *et al.* (2013) argue that chickens were not established in the north-west until the medieval period, whereas Oueslati *et al.* (2020) propose a first-century BC arrival, but neither of these studies are based on directly dated specimens.

Our results support the accepted chronology that chickens were present in Italy by the eighth century BC (Trentacoste 2020; Corbino *et al.* in press). This is a similar timeframe to their arrival on the Balearic Islands, where a chicken bone has been directly dated to the eighth to sixth century BC (Ramis *et al.* 2017). It seems likely that chickens were transported throughout the Mediterranean along routes ecologically suited to these thermophilic birds (Pitt *et al.* 2016), probably via early Greek, Etruscan and Phoenician maritime trade (Peters *et al.* in press).

The human-assisted movement of chickens into Central and northern Europe occurred over the following centuries. A directly dated chicken skeleton from the Czech Republic (Kyselý 2010), along with zooarchaeological and iconographic data from Bulgaria, indicate their arrival in Central Europe in the sixth to fifth centuries BC (Boev 1995). Chickens were also introduced into France and southern Britain by the sixth to fifth centuries BC (Kitch 2006; Peters *et al.* in press).

It took almost 1000 years longer for chickens to become established in the colder climates of Scotland, Ireland, Scandinavia and Iceland (Best 2014; Best & Mulville 2014; Sykes 2018; Walker & Meijer 2020). Our direct dates also support the suggestion that chickens were not introduced to the Scottish Isles until the Norse arrivals, from *c*. AD 800 (Best 2014).

<sup>©</sup> The Author(s), 2022. Published by Cambridge University Press on behalf of Antiquity Publications Ltd.

#### Julia Best et al.

#### The movement of chicken bones through archaeological stratigraphies

With one exception, all of the specimens that did not match their contextually assigned dates were isolated bones. This result highlights the ease with which chicken bones (and other faunal remains) can migrate through archaeological contexts or be misassigned, thus necessitating confirmation of date by direct methods. Direct dating is also desirable for articulated skeletons, since the purportedly Iron Age example from Winklebury (England) proved to be a modern intrusion. However, direct dates from the other articulated remains examined here corroborate their stratigraphic phasing, showing them to be among the earliest regional specimens in our European dataset.

Many of the earliest dated chicken remains reported are from complete or nearly complete skeletons. This may be because they have been preferentially targeted for radiocarbon dating programmes (Baker & Worley 2019: 18). A more intriguing possibility, however, is that the deposition of complete chickens reflects how the species was perceived and treated by humans during the earliest stages of their human-mediated dispersal.

#### The dynamics of human-chicken relationships

Globally, the first convincing evidence for close relationships between humans and chickens comes from complete skeletons placed alongside Bronze Age human burials in Thailand (e.g. Ban Non Wat, c. 800 BC) and China (Dasikongcun royal cemetery, 1320–1046 BC) (Peters et al. in press). The same applies to Italy, where the earliest identified chicken is from a tenth to ninth-century BC tomb (Corbino et al. in press), with other possible eighth-century examples (see OSM) (De Grossi Mazzorin & Minniti 2019; Trentacoste 2020), although, crucially, none of these have been directly dated. It is possible that this pattern could be the product of research bias resulting from the preferential excavation of funerary contexts. Earlier evidence for chickens may be awaiting discovery on other site types.

To understand how human-chicken relationships evolved from the point of introduction, and as their populations increased, it is necessary to focus on the evidence from regions for which there is an extensive (zoo)archaeological record that covers a variety of site types. For northern Europe, and in particular Britain, there is a sufficient body of securely dated evidence to propose a model for how attitudes to chickens changed through time (Figure 5A–E). In many areas, chickens appear initially not in human burials, but as individually buried skeletons. In addition to those dated from Weston Down (CKN8) and Houghton Down (CKN9) in Britain, articulated chicken remains have been recovered from Iron Age sites across Europe (e.g. Peters *et al.* in press). For the Czech Republic, Kyselý (2010) reported an adult cockerel skeleton from Rubín that is radiocarbon dated to 2380±30 BP (542–393 cal BC, at 93.9% confidence). It is possible that isolated bones of early date could also have been buried as complete animals but became disarticulated as a result of taphonomic processes.

Notably, none of these skeletons show evidence of butchery or human consumption; they are also often older animals. The long spurs on the Houghton Down cockerel (Figure 5B), for example, suggest it was over two years old (Doherty *et al.* 2021). Similarly, the hen from

<sup>©</sup> The Author(s), 2022. Published by Cambridge University Press on behalf of Antiquity Publications Ltd.

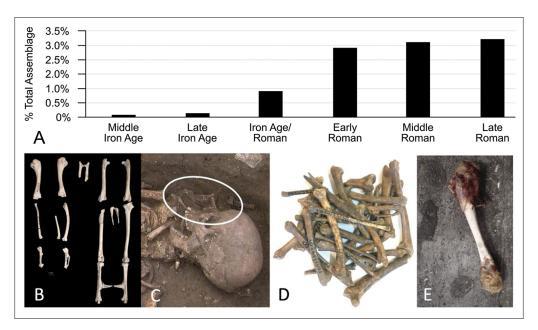


Figure 5. The association between (A) zooarchaeological representation (Skelton 2019) and depositional context. Earliest chickens were rare and often individually buried, as at (B) Middle Iron Age Houghton Down (CKN9). As chicken populations increased, they moved from being incorporated into human-chicken co-burial, as at (C) Roman Broughton (Yorkshire), to foodstuff, as at (D) Fishbourne Roman Palace. Today, chickens are so omnipresent that they are simply litter on the streets (E) (figure by S. Doherty).

Weston Down (CKN8) was a mature individual with a well-healed leg fracture (Figure 3C), which could suggest evidence of human care.

Rather than being considered as a source of food, these early arrivals to northern Europe were more likely regarded as exotica, especially given their limited population size at the time (Figure 5A). The idea that chickens were too rare or too important to be slaughtered for meat is consistent with Caesar's *De Bello Gallico* (5.12; Edwards 1989) that states: "The Britons consider it contrary to divine law to eat the hare, the chicken, or the goose". Helms (1993) suggested that, in many cultures, animals and things derived from the outer realms are often attributed with cosmological powers. Given the exotic nature of chickens at the time of introduction, this could explain their depiction on Late Iron Age coins—themselves artefacts of power—recovered from southern Britain and northern France (Feider *et al.* 2020).

During the Late Iron Age and Early Roman period in Britain (approximately 50BC–AD 100), there is an observable shift not only in the frequency of chicken remains within zooarchaeological assemblages (Figure 5A), but also towards human-chicken co-burials (Figure 5C)—a phenomenon seen in other areas of northern Europe at this time (Lauwerier 1993; Sykes 2012; Kunst & Doneus 2013). Our survey of British co-burials indicates that these funerary rites were often strongly gendered: males were buried with cockerels and females with hens (as at Broughton, Yorkshire; Figure 5B). Chickens may have been included within human graves as psychopomps, whose role it was to lead human souls to the afterlife. Such a role would have befitted their association with Mercury (the Roman god of

#### Julia Best et al.

communication and travel), to whom large quantities of cockerels were sacrificed at the Temple of Uley, Gloucestershire (Woodward & Leach 1993). On other occasions, the presence of chickens in graves clearly represents a food offering, a practice that became more common in Britain through the Roman period (White 2007).

The expansion of the Roman Empire helped to popularise chickens and eggs as foodstuffs (e.g. Peters 1998; Maltby *et al.* 2018). In Britain, the earliest evidence for high levels of chicken consumption comes from the 'Romanised' site of Fishbourne Palace, where Allen (2011) has demonstrated that exceptional numbers of chickens were eaten as early as the first century AD (indicated by two direct dates: 1970±30 BP and 1920±30 BP). Here, chicken bones comprised eight per cent of the total assemblage, far higher than on other British Iron Age/Roman sites (Figure 5A). Elsewhere in Britain, chickens were not regularly consumed until the third century AD, again, primarily on highly Romanised urban and military sites (Maltby *et al.* 2018).

This evidence suggests that, in Britain, 700–800 years elapsed between the initial introduction of the chicken as an exotic (whose flesh was apparently prohibited for consumption) and the acceptance of these animals as a source of dietary protein. An equivalent time-lag also appears to apply in Italy, where chickens were sporadically represented in tombs and cult places for the first few centuries after their arrival in the tenth/ninth to sixth centuries BC. By the sixth to fifth centuries BC, chickens had become more abundant and were occasionally eaten on settlement sites (e.g. at Forcello, Bagnolo San Vito, where chicken bones show butchery marks), and they only became a more frequent dietary component from the fourth century BC (De Grossi Mazzorin & Minniti 2019; Trentacoste 2020). Similarly, in the Levant, although chickens were present in the ninth/eighth century BC (Peters *et al.* in press), it was not until the fourth/third century BC that they became a commonly exploited source of meat (Perry-Gal *et al.* 2015).

The trend toward perceiving chickens solely as dietary protein has accelerated to the present day. Whereas the earliest chickens in Europe were rare and lived beyond maturity, today this is often inverted. Of the >70 billion chickens now on the planet, most are commercially raised broilers that grow exceptionally quickly during their short lives (the average slaughter age is 42 days; European Food Safety Authority Panel on Animal Health & Welfare 2010). They are seldom buried as individuals or with people, and instead are often disposed of as fast-food refuse, littered in the street (Figure 5E). Although recent changes in chicken size, shape, genetics and diet allow for a more robust assessment of their intrusive status (Figures 3 & 4) in archaeological contexts, these characteristics are also an eloquent expression of how dramatically human-chicken relationships have changed over the last three millennia.

#### Acknowledgements

We thank the two anonymous reviewers, plus Umberto Albarella, David Allen, Chiara Corbino, Raffaele de Marinis, Gail Drinkall, David George, Catriona Gibson, Julie Hamilton, Lorraine Mepham, Jacqueline Pitt, Marta Rapi and The Friends of Active Archaeology (notably Melanie Dalton and David Snowden) for their contributions.

#### Funding statement

This article was supported by the AHRC (AH/L006979/1 and AH/N004558/1), by the NERC Radiocarbon Facility (NF/2015/2/5) and by the Chair of Palaeoanatomy, LMU Munich.

### Supplementary material

To view supplementary material for this article, please visit https://doi.org/10.15184/aqy. 2021.90

## References

- ALLEN, M.G. 2011. Animalscapes and empire: new perspectives on the Iron Age/Romano-British transition. Unpublished PhD dissertation, University of Nottingham.
- BAKER, P. & F. WORLEY. 2019. *Animal bones and archaeology: recovery to archive*. Swindon: Historic England.
- BECKER, C. 2013. Hühner auf einem langen Seeweg gen Westen: frühe Nachweise von Gallus domesticus aus der phönizisch-punischen Niederlassung von Mogador, Marokko, in C. von Carnap-Bornheim & H.J. Kroll (ed.) Von Sylt bis Kastanas: Festschrift für Helmut Johannes Kroll: 225–38. Neumunster: Wachholtz.
- BENNETT, C.E. *et al.* 2018. The broiler chicken as a signal of a human reconfigured biosphere. *Royal Society Open Science* 5: 180325. https://doi.org/10.1098/rsos.180325
- BEST, J. 2014. Living in liminality: an osteoarchaeological investigation into the use of avian resources in North Atlantic island environments. Unpublished PhD dissertation, Cardiff University.
- BEST, J. & J. MULVILLE. 2014. A bird in the hand: data collation and novel analysis of avian remains from South Uist, Outer Hebrides. *International Journal of Osteoarchaeology Special Issue: Birds and Archaeology* 24: 384–96. https://doi.org/10.1002/0a.2381
- BOEV, Z. 1995. On the appearance of the domestic fowl (*Gallus gallus domestica*) in Bulgaria and the Balkan Peninsula and the question of domestication of junglefowls (genus *Gallus* Brisson, 1760) in south-east Europe. *Historia Naturalis Bulgarica* 5: 37–49.
- BOESSNECK, J. & A. VON DEN DRIESCH. 1975. Tierknochenfunde vom Korucutepe bei Elâziĝ in

Ostanatolien, in M.N. Van Loon (ed.) Korucutepe: final report on the excavations of the Universities of Chicago, California (Los Angeles) and Amsterdam in the Keban Reservoir, Eastern Anatolia 1968–1970, volume 1: 1–220. Amsterdam: North-Holland.

- BRONK RAMSEY, C. 2009. Bayesian analysis of radiocarbon dates. *Radiocarbon* 51: 337–60. https://doi.org/10.1017/S0033822200033865
- CORBINO, C.A., C. MINNITI, J. DE GROSSI MAZZORIN & U. ALBARELLA. in press. Earliest evidence of chicken in Italy. *Quaternary International*.

https://doi.org/10.1016/j.quaint.2021.04.006

- DE GROSSI MAZZORIN, J. & C. MINNITI. 2019. The exploitation and mobility of exotic animals: zooarchaeological evidence from Rome, in M. Allen (ed.) *Journal of Roman Archaeology, Supplementary Series* 107: 85–100.
- DIRRIGL, F.J., T. BRUSH, A. MORALES-MUÑIZ & L. BARTOSIEWICZ. 2020. Prehistoric and historical insights in avian zooarchaeology, taphonomy and ancient bird use. *Archaeological* and Anthropological Sciences 12: 57. https://doi.org/10.1007/s12520-020-01016-2
- DOHERTY, S. *et al.* 2021. Estimating the age of domestic fowl (*Gallus gallus domesticus*) cockerels through spur development. *International Journal of Osteoarchaeology* 31: 770–81. https://doi.org/10.1002/0a.2988
- EDA, M. *et al.* 2016. Reevaluation of Early Holocene chicken domestication in northern China. *Journal of Archaeological Science* 67: 25–31. https://doi.org/10.1016/j.jas.2016.01.012
- EDWARDS, H.J. 1989. *Caesar: the Gallic War* (Loeb Classical Library 72). Cambridge (MA): Harvard University Press.

<sup>©</sup> The Author(s), 2022. Published by Cambridge University Press on behalf of Antiquity Publications Ltd.

European Food Safety Authority Panel on Animal Health & Welfare. 2010. Scientific opinion on the influence of genetic parameters on the welfare and the resistance to stress of commercial broilers. *EFSA Journal* 8: 1666.

https://doi.org/10.2903/j.efsa.2010.1666

- FEIDER, M., E. HAMBLETON & M. MALTBY. 2020. Chicken hybrid imagery on Late Iron Age coinage in northern Gaul and southern England during the Iron Age–Roman transition, in I. Selsvold & L. Webb (ed.) *Beyond the Romans: posthuman perspectives in Roman archaeology*: 67–77. Oxford: Oxbow.
- FLINK, L.G. *et al.* 2014. Establishing the validity of domestication genes using DNA from ancient chickens. *Proceedings of the National Academy of Sciences of the USA* 111: 6184–89. https://doi.org/10.1073/pnas.1308939110
- HELMS, M. 1993. Craft and the kingly ideal: art, trade and power. Austin: University of Texas Press.
- HUANG, X.H. *et al.* 2018. Was chicken domesticated in northern China? New evidence from mitochondrial genomes. *Science Bulletin* 63: 743–46.

https://doi.org/10.1016/j.scib.2017.12.004

- KITCH, J. 2006. Animal bone from White Horse Stone, Aylesford, Kent (CTRL Specialist Report Series 2006). London: London and Continental Railways.
- KUNST, G.K. & N. DONEUS. 2013. Roman graves and rural rubbish: animal remains from the Roman cemetery of Halbturn, Austria. *Anthropozoologica* 48: 391–408. https://doi.org/10.5252/az2013n2a15
- KYSELÝ, R. 2010. Review of the oldest evidence of domestic fowl *Gallus gallus* f. *domestica* from the Czech Republic in its European context. *Acta Zoologica Cracoviensia, Series A: Vertebrata* 53: 9– 34. https://doi.org/10.3409/azc.53a\_1-2.09-34
- LAUWERIER, R.C.G.M. 1993. Bird remains in Roman graves. *Archaeofauna* 2: 75–82.
- LEDOGAR, S.H., J.K. KARSTEN, G.D. MADDEN & R. SCHMIDT. 2018. New AMS dates for Verteba Cave and stable isotope evidence of human diet in the Holocene forest-steppe Ukraine. *Radiocarbon* 61: 141–58.

https://doi.org/10.1017/RDC.2018.52

LEDOGAR, S.H., J.K. KARSTEN & M. SOKHASTSKYI. 2019. Birds in burials: the role of avifauna in Eneolithic Tripolye mortuary rituals. *Archaeological and Anthropological Sciences* 11: 6339–52.

https://doi.org/10.1007/s12520-017-0567-5

- LOOG, L. *et al.* 2017. Inferring allele frequency trajectories from ancient DNA indicates that selection on a chicken gene coincided with changes in medieval husbandry practices. *Molecular Biology and Evolution* 34: 1981–90. https://doi.org/10.1093/molbev/msx142
- MALTBY, M. *et al.* 2018. Counting Roman chickens: multidisciplinary approaches to human-chicken interactions in Roman Britain. *Journal of Archaeological Science: Reports* 19: 1003–15. https://doi.org/10.1016/j.jasrep.2017.09.013
- MARINO, L. 2017. Thinking chickens: a review of cognition, emotion, and behavior in the domestic chicken. *Animal Cognition* 20: 127–47. https://doi.org/10.1007/s10071-016-1064-4
- MWACHARO, J.M., G. BJØRNSTAD, J.L. HAN & O. HANOTTE. 2013. The history of African village chickens: an archaeological and molecular perspective. *African Archaeological Review* 30: 97–114. https://doi.org/10.1007/s10437-013-9128-1

NICOL, C.J. 2015. *The behavioural biology of chickens*. Wallingford: CABI.

https://doi.org/10.1079/9781780642499.0000

- OUESLATI, T. et al. 2020. 1<sup>st</sup> century BCE occurrence of chicken, house mouse and black rat in Morocco: socio-economic changes around the reign of Juba II on the site of Rirha. *Journal of Archaeological Science Reports* 29: 102162. https://doi.org/10.1016/j.jasrep.2019.102162
- PERRY-GAL, L., A. ERLICH, A. GILBOA & G. BAR-OZ. 2015. Earliest economic exploitation of chicken outside East Asia: evidence from the Hellenistic Southern Levant. *Proceedings of the National Academy of Sciences of the USA* 112: 9849–54.

https://doi.org/10.1073/pnas.1504236112

- PETERS, J. 1998. Römische Tierhaltung und Tierzucht: eine Synthese aus archäozoologischer Untersuchung und schriftlich-bildlicher Überlieferung (Passauer Universitätsschriften zur Archäologie 5). Rahden/ Westfalen: Leidorf.
- PETERS, J., O. LEBRASSEUR, H. DENG & G. LARSON. 2016. Holocene cultural history of red junglefowl (*Gallus gallus*) and its domestic descendant in East Asia. *Quaternary Science Reviews* 142: 102–19. https://doi.org/10.1016/j.quascirev.2016.04.004
- PETERS, J. et al. in press. The biocultural origins and dispersal of domestic chickens. Proceedings of the National Academy of Sciences of the USA.

<sup>©</sup> The Author(s), 2022. Published by Cambridge University Press on behalf of Antiquity Publications Ltd.

- PITT, J., P.K. GILLINGHAM, M. MALTBY & J.R. STEWART. 2016. New perspectives on the ecology of early domestic fowl: an interdisciplinary approach. *Journal of Archaeological Science* 74: 1–10. https://doi.org/10.1016/j.jas.2016.08.004
- RAMIS, D., M. ANGLADA, A. FERRER, L. PLANTALAMOR & M. VAN STRYDONCK. 2017. Faunal introductions to the Balearic Islands in the early 1<sup>st</sup> millennium cal BC. *Radiocarbon* 59: 1415–23. https://doi.org/10.1017/RDC.2017.79
- REIMER, P.J. *et al.* 2020. The IntCal20 Northern Hemisphere radiocarbon age calibration curve (0–55 cal kBP). *Radiocarbon* 62: 725–57. https://doi.org/10.1017/RDC.2020.41
- SERJEANTSON, D. 2009. *Birds*. Cambridge: Cambridge University Press.
- SKELTON, C. 2019. Food taboos and preferences: how can they be seen in the archaeological record? Unpublished MA dissertation, University of Exeter.
- SYKES, N. 2012. A social perspective on the introduction of exotic animals: the case of the chicken. World Archaeology 44: 158–69. https://doi.org/10.1080/00438243.2012. 646104
- 2018. Biogeography, in S.L. López Varela (ed.) *The* encyclopedia of archaeological sciences. London: Wiley Blackwell. https://doi.org/10.1002/9781119188230. saseas0062

- TRENTACOSTE, A. 2020. Fodder for change: animals, urbanisation, and socio-economic transformation in protohistoric Italy. *Theoretical Roman Archaeology Journal* 3: 1–17. https://doi.org/10.16995/traj.414
- WALKER, S.J. & H.J. MEIJER. 2020. More than food: evidence for different breeds and cockfighting in *Gallus gallus* bones from medieval and post-medieval Norway. *Quaternary International* 543: 125–34.

```
https://doi.org/10.1016/j.quaint.2020.03.008
```

- WEST, B. & B.-X. ZHOU. 1988. Did chickens go north? New evidence for domestication. *Journal of Archaeological Science* 15: 515–33. https://doi.org/10.1016/0305-4403(88)90080-5
- WHITE, N. 2007. Catering for the cultural identities of the deceased in Roman Britain: interpretative potential and problems, in B. Croxford, N. Ray, R. Roth & N. White (ed.) TRAC 2006: proceedings of the sixteenth annual Theoretical Roman Archaeology Conference, Cambridge 2006: 115–32. Oxford: Oxbow.

https://doi.org/10.16995/TRAC2006\_115\_132

- WOLDEKIROS, H.S. & A.C. D'ANDREA. 2016. Early evidence for domestic chickens (*Gallus gallus domesticus*) in the Horn of Africa. *International Journal of Osteoarchaeology* 27: 329–41. https://doi.org/10.1002/0a.2540
- WOODWARD, A. & P. LEACH. 1993. The Uley shrines: excavation of a ritual complex on West Hill, Uley, Gloucestershire, 1977–1979. Swindon: English Heritage.